





HYPERline series networking wall mount enclosures/cabinets, designed for minimized disassembled flat-packed shipments for superior logistics advantages and cost savings. However, product also customer friendly with its easy assembly process. Moreover, series offer distictive colour designs to fit in various internal designs corporate colours.

HYPERline Series perform superior load performance tested with 100 kgs load which is 2X times higher than market standards. Therefore, HYPERline Series can carry heavy telecom equipments, UPS and batteries besides besides standard network equipment such as switches, patch panels and cables.

HYPERline series are being manufactured in 600x450 mm, 600x600 mm dimensions with 8 heights from 4U to 18U in fully automated production facilities.

HYPERline series is supplied with a standard glass front door, removable side panels with a barrel locking system. Front door has tinted smoke tempered glass with aesthetic and professional look. The product range has a professional appearance and fits in different environments with fine wrinkle paint and optional colour scale; RAL 9005 Black, RAL 7035 Light Grey and RAL 7016 Anthracite Grey. Along with the above main body colours, the side frames has optional colours:

- RAL 5026 Pearl Night Blue
- RAL 3020 Traffic Red
- RAL 6017 May Green
- RAL 7027 Dusty Grey

Large stock holding portfolio, single box flat packed delivery, assembled delivery option, including one set: 2 pieces of 19" adjustable equipment mounting rails.

HYPERline Series product range offers a variety range of accessories to compliment the cabinets and meets the requirements of the majority of applications.

HYPERline Series wall mounting cabinets have high corrosion resistance with nano technology pre-treatment, Bonderite/Henkel chemicals, and 80-120 micron thick epoxy powder coating for 500+ hours of salt spray test performance.





Compliance with standards:

• With the EN 12150-1 standard antistatic, smoked tempered safety glass 4,0 mm front glass door.

• Round quarter turn lock which is compatible with DIN 1743, DIN 53571, RoHS.

• EN 60297- Mechanical constructions for electronical devices. mechanical constructions (19 inch series) with standard universal 482,6 mm profiles

• EN IEC 60917- Modular layout for development of mechanical constructions in electronic equipment applications.

• EN IEC 61587-1 For electronic devices inner usage mechanic construction cabinets, bottom shelves, cases, IEC 60917 and IEC 60297 series tests, Chapter 1, environmental conditions, test setup and security rules.

• EIA/ ECA-310 (D/E) 19" 482,6 mm and U 44,45 mm Height Sizing

• Climatic and environment: EN 61587-1/4.2, IEC 60068-2-1, IEC 60068-2-2, IEC 60068-2-30

Static Mechanical Load Lifting: EN 61587-1/5.2.1

Static Mechanical Load Stiffness: EN 61587-1/5.2.2

• Dynamic mechanical load vibration and shock, impact: EN 61587-1/5.3.1, EN 61587-1/5.3.3, IEC 60068-2-6, IEC 60068-2-27

- Grounding: EN 61587-1/6.2
- Fireproofing: EN 61587-1/6.3
- IP protection class (IP code): IP20, EN 61587-1/6.4

• The powder paint used is non-flammable and has a

flame-retardant resistant according to TS EN 13501-1 + A1 standard

TS EN ISO 9227 corrosion tests, salt spraying tests, TS EN ISO 2409 paints and varnishes, cross cutting test, TS 2311 EN ISO2178 above magnetic metals non-magnetic covering, measuring covering thickness, magnetic method
2011/65/EU- regulation of hazardous material restriction/ RoHS suitability

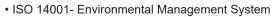
• TS EN 60950-1 information technology devices, Security- Chapter 1

General rules- CE suitability

• Sheet steel: DIN 934, DIN 985, DIN 933 - EN ISO 2081 metallic and other inorganic coverings covered above iron or steel with the additional process electrolytic zinc covering standards

Production Facility Standards

ISO 9001- Quality Control System



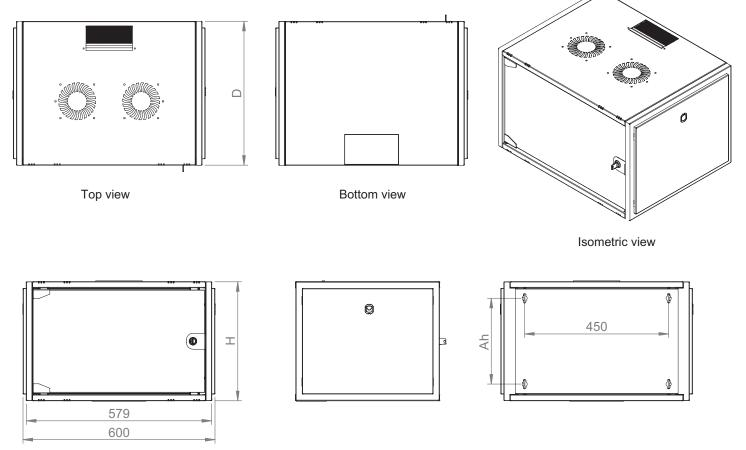








Width: 600 mm Depth: 450/600 mm



Front view

Side view

Rear view

19" HYPERIine Series Wall Mounting Cabinets W=600 mm D=450 mm							
*Part Nr Description		U Height	Ah Wall Assembly Height mm	h inner height mm	H Outer Height mm	Depth mm	
LN-HL-04U6045-CC-A/F	04U 19" W600xD450 mm Wall Mounting Cabinet	04U	135	235	239	450	
LN-HL-07U6045-CC-A/F	07U 19" W600xD450 mm Wall Mounting Cabinet	07U	268	368	372	450	
LN-HL-09U6045-CC-A/F	09U 19" W600xD450 mm Wall Mounting Cabinet	09U	357	457	461	450	
LN-HL-12U6045-CC-A/F	12U 19" W600xD450 mm Wall Mounting Cabinet	12U	490	590	594	450	
LN-HL-15U6045-CC-A/F	15U 19" W600xD450 mm Wall Mounting Cabinet	15U	624	724	728	450	
LN-HL-18U6045-CC-A/F	18U 19" W600xD450 mm Wall Mounting Cabinet	18U	757	857	861	450	

*CC= refers to the Color Code, to be added by the customer at the time of order.

19" HYPERIine Series Wall Mounting Cabinets W=600 mm D=600 mm							
*Part Nr	Description		Ah Wall Assembly Height mm	h inner height mm	H Outer Height mm	Depth mm	
LN-HL-04U6060-CC-A/F	04U 19" W600xD600 mm Wall Mounting Cabinet	04U	135	235	239	600	
LN-HL-07U6060-CC-A/F	07U 19" W600xD600 mm Wall Mounting Cabinet	07U	268	368	372	600	
LN-HL-09U6060-CC-A/F	09U 19" W600xD600 mm Wall Mounting Cabinet	09U	357	457	461	600	
LN-HL-12U6060-CC-A/F	12U 19" W600xD600 mm Wall Mounting Cabinet	12U	490	590	594	600	
LN-HL-15U6060-CC-A/F	15U 19" W600xD600 mm Wall Mounting Cabinet	15U	624	724	728	600	
LN-HL-18U6060-CC-A/F	18U 19" W600xD600 mm Wall Mounting Cabinet	18U	757	857	861	600	

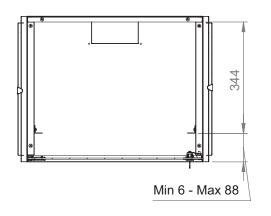
*CC= refers to the Color Code, to be added by the customer at the time of order.



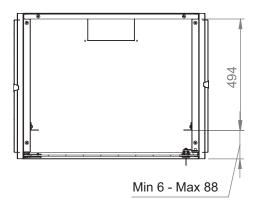
19" HYPERline Series

Width: 600 mm Depth: 450/600 mm

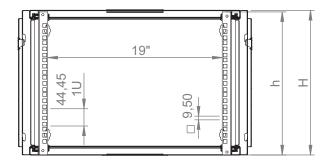
Wall Mounting Cabinets



Max / Min equipment mounting distance (450)



Max / Min equipment mounting distance (600)



Dimensions in width and height

Part Definition	Material Quality	Material Thickness (mm)	Shipment Configuration
Main body (Structure)	DIN EN 10130-DC-01-6112 CRS	0,8 mm	1
Front Door	EN 12150-1 Tempered Secure Glass	4 mm	1
19" Equipment Mounting Rails	DIN EN 10130-DC-01-6112 CRS	1,5 mm	2
Rear Panel	DIN EN 10130-DC-01-6112 CRS	1,2 mm	1
Side Panels	DIN EN 10130-DC-01-6112 CRS	0,8 mm	2
Side Frame Module	DIN EN 10130-DC-01-6112 CRS	0,8 mm	2

CC= Color codifica	CC= Color codification- Main module and side frames has color options, where you can see from below chart						
CC= BL	Single Color RAL 9005 Jet Black						
CC= BB	Jet Black Main Body RAL 9005 and Pearl Night Blue Side Frames RAL 5026						
CC= BR	Jet Black Main Body RAL 9005 and Traffic Red Side Frames RAL 3020						
CC= BY	Jet Black Main Body RAL 9005 and May Green Side Frames RAL 6017						
CC= LG	Single Color RAL 7035 Light Grey						
CC= LB	Light Grey Main Body RAL 7035- and Pearl Night Blue Side Frames RAL 5026						
CC= LR	Light Grey Main Body RAL 7035- and Traffic Red Side Frames RAL 3020						
CC= LY	Light Grey Main Body RAL 7035- and May Green Side Frames RAL 6017						
CC= LD	Light Grey Main Body RAL 7035- and Dusty Grey Frames RAL 7037						
CC=AY	Anthracite Grey Main Body RAL 7016- and May Green Side Frames RAL 6017						

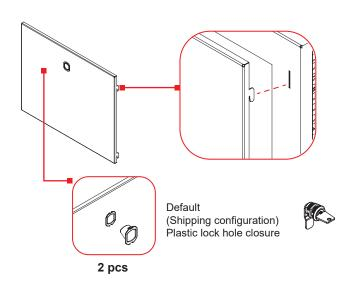


Width: 600 mm Depth: 450/600 mm

Other features and details:

Side panels in shipping configuration being delivered with 2 pcs side panel closure lock hole- which allows by finger to lift off the side panels. Incase required more Security in side panels extra set of barrel side panel quarter turn lock can be ordered.

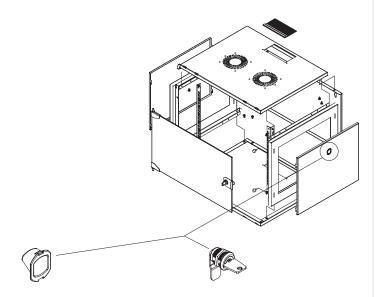
Side panels holds the side frame with its hooks to incase security. The side panels can be equipped with barrel quarter turn lock with a key.



2 Options for side panel closure lock hole

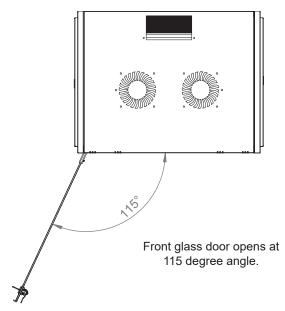
1) Default (shipping configuration) plastic lock hole closure

2) Lock for side panel (O-type)



Plastic lock hole closure It does not lock the side closure. It allows you to open the side closure by simply pulling it up with your finger. **O-type lock** It does lock the side panel closure.

Front door opening angle





Width: 600 mm Depth: 450/600 mm

Other features and details:

Lock on front door has a plastic handle housing the Lande Logo.

Rubber glass door stoppers.



Flat pack helps saving logistics and warehousing costs.





Accessories

Fan Module Thermostat Switched Ball Bearing Long Life 50.000 Hours					
Product Picture	Series	*Part Number and Product Description	Dimensions WxDxH mm		
		1 fan units on/off switched, wall mounting 1 fan units on/off switched, wall mounting LN-FAN-ONF-2FWM-CC 346x 2 fan units on/off switched, wall mounting 346x LN-FAN-THM-1FWM-CC 346x	346x145x50		
	A		346x145x50		
	Accessory		346x175x50		
~		LN-FAN-THM-2FWM-CC 2 fan units with thermostatic control unit, wall mounting	346x175x50		

* CC= LG for Light Grey RAL 7035 & BL for Black RAL 9005 for customers to define while ordering.

Fan Module Thermostat Switched Ball Bearing Long Life 50.000 Hours - Economic					
Product Picture	Series	*Part Number and Product Description	Dimensions WxDxH mm		
		LN-FAN-BB-1FPR-CC 1 way fan module on/off switched	140x170x40		
	A	LN-FAN-BB-2FPR-CC 2 way fan module on/off switched Accessory LN-FAN-BB-1FPT-CC 1 way fan module thermostatic control unit	340x140x40		
	Accessory		140x205x40		
		LN-FAN-BB-2FPT-CC 2 way fan module thermostatic control unit	340x175x40		

* CC= LG for Light Grey RAL 7035 & BL for Black RAL 9005 for customers to define while ordering.

Economic Extendable Modules Fan Modules- No Any Metal Housing Ball Bearing Long Life Fan - 50.000 Hours Economic +					
Product Picture	Series	*Part Number and Product Description	Dimensions WxDxH mm		
		LN-FAN-HL-1FBB-M Single fan with grill, 1,8 meter power cable DIN 49441 schuko plug and extention terminal male, ball bearing long life fan	346x175x50		
	Accessory	LN-FAN-HL-1FBB-E Single fan with grill, extention terminal female ball bearing long life fan	346x175x50		

* LN-FAN-HL-1FBB-E is just a fan for making cabinet equipped with 2 fans, used with main product LN-FAN-HL-1FBB-M and add the extention fan.



Accessories

Side Panel Barrel Lock Set					
Product Picture	Series	*Part Number and Product Description	Dimensions WxDxH mm		
	Accessory	LN-LOCK-KIT-HPL 1 set 2 pcs side panel barrel lock set	-		

* Side panels are equipped with plastic lock hole closure- which allows your finger to lift of side panels. Incase more security is required a set of LN-LOCK-KIT-HPL to be ordered per cabinet.

Equipment Mounting Rails for HYPERline Wall Cabinets						
Product Picture Set		*Part Number and Product Description	Dimensions WxDxH mm			
AT ST		LN-PRF-CMD-04UEU-ZN 4U 19" Equipment mounting rails 1 set: 2 pcs (left/right) HYPERline Wall Mounting Type	35x65x194			
		LN-PRF-CMD-07UEU-ZN 7U 19" Equipment mounting rails 1 set: 2 pcs (left/right) HYPERline Wall Mounting Type	35x65x328			
	Accessory	LN-PRF-CMD-09UEU-ZN 9U 19" Equipment mounting rails 1 set: 2 pcs (left/right) HYPERline Wall Mounting Type	35x65x417			
	Acce	LN-PRF-CMD-12UEU-ZN 12U 19" Equipment mounting rails 1 set: 2 pcs (left/right) HYPERline Wall Mounting Type	35x65x551			
		LN-PRF-CMD-15UEU-ZN 15U 19" Equipment mounting rails 1 set: 2 pcs (left/right) HYPERline Wall Mounting Type	35x65x683			
A		LN-PRF-CMD-18UEU-ZN 18U 19" Equipment mounting rails 1 set: 2 pcs (left/right) HYPERline Wall Mounting Type	35x65x817			

* All HYPERline Wall Mounting Cabinets supplied with 2 pcs 19" Equipment mounting Rails in Front, for additional set of 19" rails, please order as accessory from above list.





CONTACT DETAILS

Headquarters

 Address:
 Phone: +90 216 312 26 53

 Merve Mah. Gazi Cad. No: 17
 Phone: +90 216 312 26 53

 Sancaktepe - İstanbul / TURKEY
 Fax
 : +90 216 312 09 09

Factory

Address:

20. Cadde No: 14 Eskişehir Organize San. Bölg. 26110 Eskişehir / TURKEY Phone: +90 222 236 24 66 pbx Fax : +90 222 236 13 53



www.lande.com.tr | sales@lande.com.tr